











## TRAMIGO MCPTT-1 TERMINAL

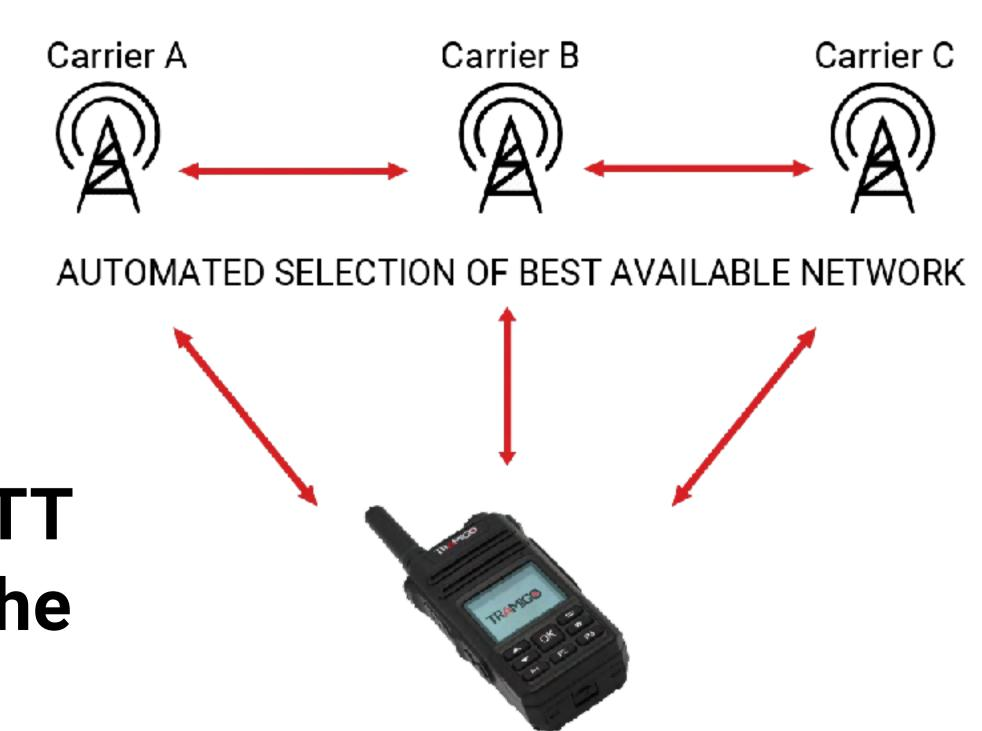
### PROFESSIONAL ALL-IN-ONE SOLUTION

Built and designed for demanding environments, the high-performance Tramigo Mission Critical Push-To-Talk (MCPTT) terminal is the latest technology of combined hardware and communication solution. Tramigo MCPTT devices are the basis for efficient, secure and stable team communication, as well as Mission Critical Push-To-Talk functions.



Tramigo MCPTT solution with embedded eSIM and regional coverage, works in 2G, 3G, 4G and LTE-M networks to ensure the most safe and reliable connection. The lowlatency software ensures voice crystal clear quality.

Tramigo multi-network connectivity ensure that your PTT device will always connect to the best network making the coverage better and stronger.



### KET BENEFITS



Secure, encrypted and instant



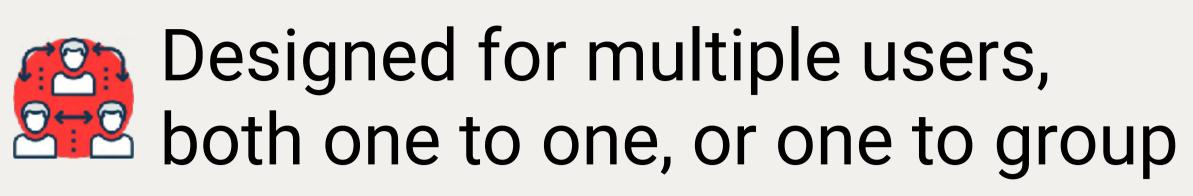
Instant one-click call & conference



Connectivity data included (no local SIM required)



Enables employees to communicate quickly and more efficiently





Innovative, user-friendly, and includes various added services




ong lasting battery

### TRAMIGO MCPTT-MOBILE APP DISPATCHER

The dispatcher App is compatible with any Android 2.3 and up, and works over 2G, 3G, 4G/LTE, Wifi and wired internet. You can run the app in the background or in conjunction with other applications to prevent multiple handsets.

### KEY FEATURES

- Group and private audio
- Group and private text
- Member statues
- See location of all devices
- Replayable call history
- Multiply groups
- Works on all IP networks
- Compatible with Android



# TRAMIGO MCPTT-1 ACCESSORIES

### STANDARD ACCESSORIES

- Antenna
- Charger
- Belt Clip
- Battery

### **OPTIONAL ACCESSORIES**

- Desktop Charger
- Headset



## TRAMIGO MCPTT-1 DISPATCHER

### PROFESSIONAL MCPTT-1 ALL-IN-ONE SOLUTION

Tramigo Web-Admin allows provisioning and administration either manually or over SOAP-protocol (automated). The friendly interface allows easy activation for the end user client.

Admin panel managing and creating the users

### KEY FEATURES

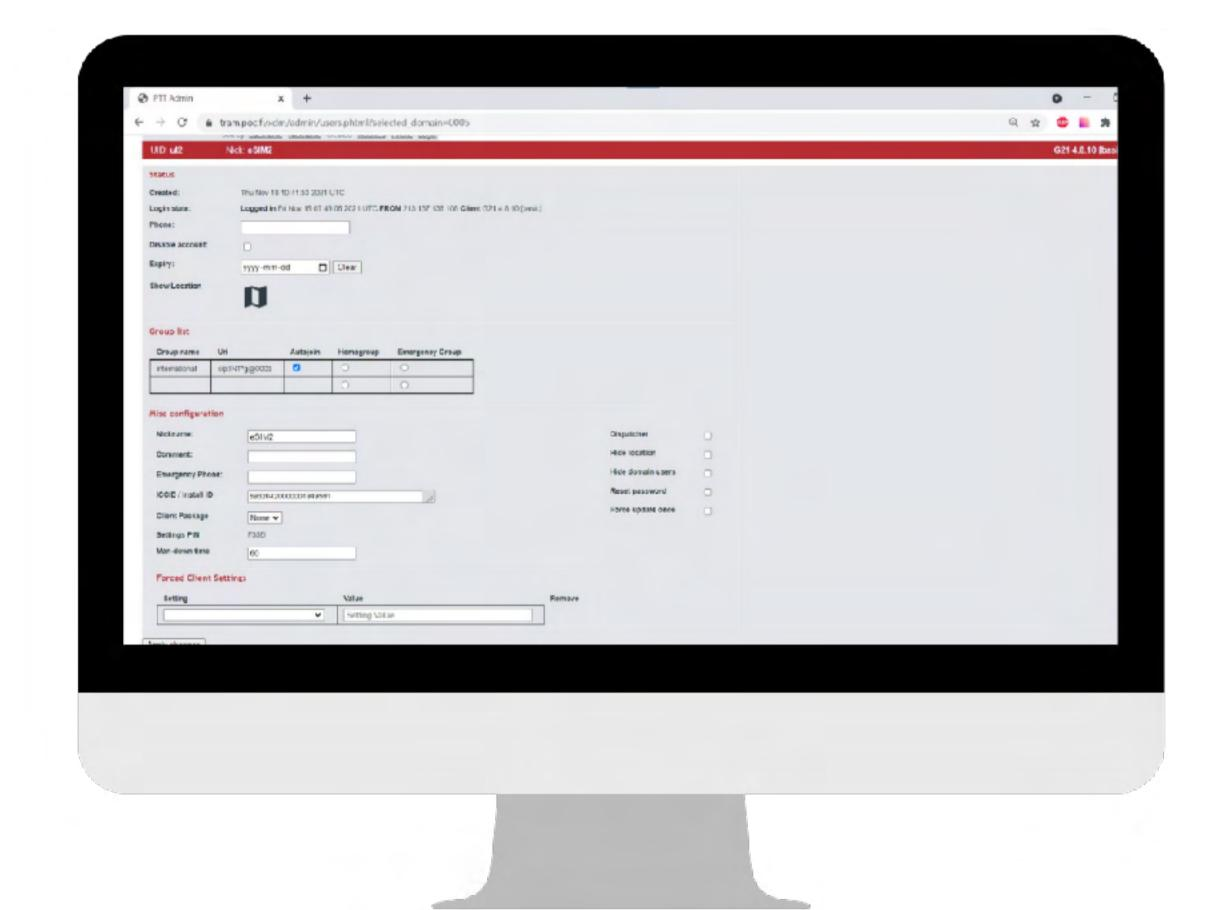
- Add and remove users
- Add, modify and remove groups
- Modify groups combustion
- Mass provisioning
- Mass removal
- Self-care pages for groups
- Reports



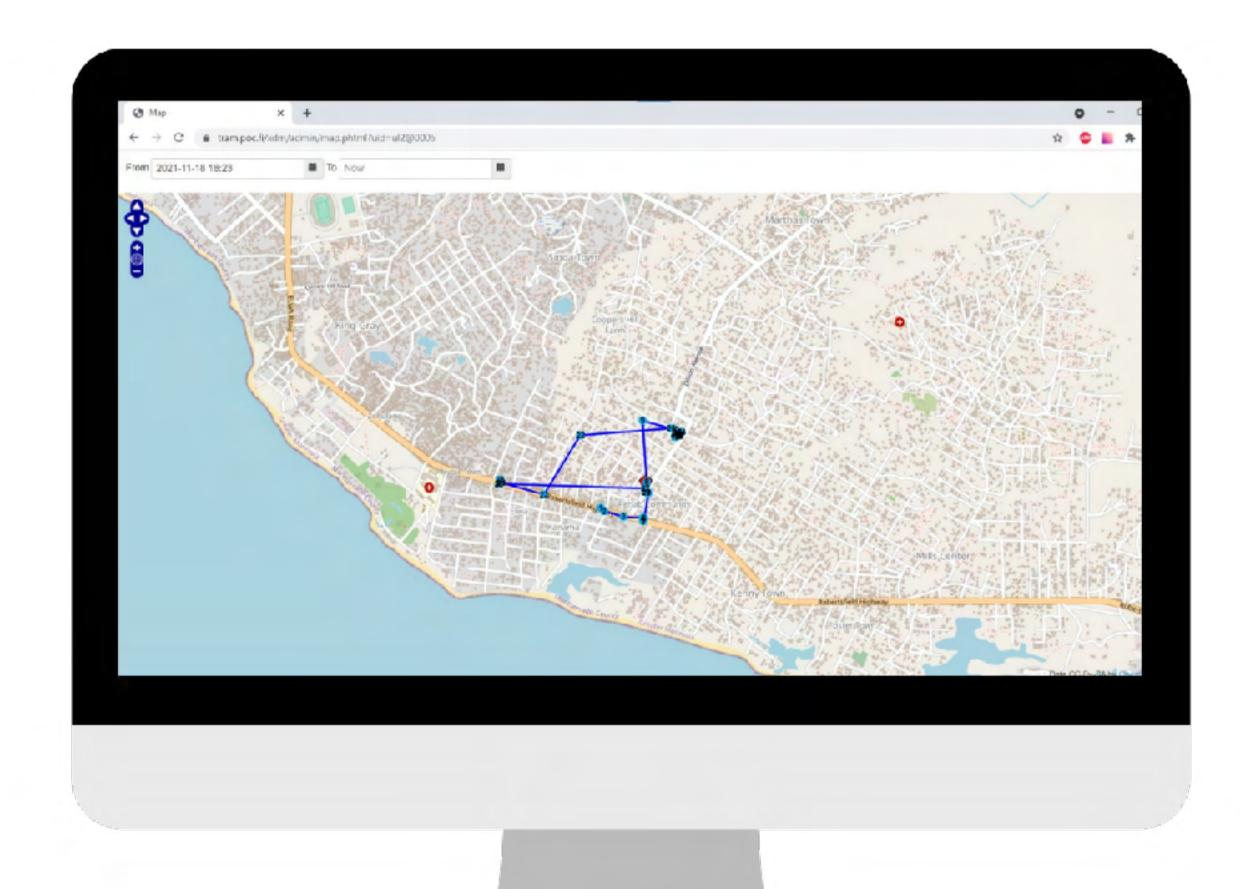
### EASY & FRIENDLY INTERFACE

# Setting up your own PTT-network requires 3 simple steps:

- 1 Create users
- 2 Create group and add users there
- 3 Publish



Managing users profile



Locations & reports of the